# **ORIGINAL ARTICLE**

# Solid Fuel Use and Risks of Respiratory Diseases

A Cohort Study of 280,000 Chinese Never-Smokers

& Ka Hung Chan<sup>1</sup>, Om P. Kurmi<sup>1</sup>, Derrick A. Bennett<sup>1</sup>, Ling Yang<sup>1,2</sup>, Yiping Chen<sup>1,2</sup>, Yunlong Tan<sup>3</sup>, Pei Pei<sup>3</sup>, Xunfu Zhong<sup>4</sup>, Jianxin Chen<sup>5</sup>, Jun Zhang<sup>6</sup>, Haidong Kan<sup>7</sup>, Richard Peto<sup>1</sup>, Kin Bong Hubert Lam<sup>1</sup>, and Zhengming Chen<sup>1,2\*</sup>; on behalf of the China Kadoorie Biobank Collaborative Group

<sup>1</sup>Clinical Trial Service Unit and Epidemiological Studies Unit, Nuffield Department of Population Health, University of Oxford, Oxford, United Kingdom; <sup>2</sup>Medical Research Council Population Health Research Unit, University of Oxford, Oxford, United Kingdom; <sup>3</sup>Chinese Academy of Medical Sciences, Beijing, China; <sup>4</sup>Pengzhou Center for Disease Control and Prevention, Pengzhou, China; <sup>5</sup>Pengzhou People's Hospital, Pengzhou, China; <sup>6</sup>Suzhou Center for Disease Control and Prevention, Suzhou, China; and <sup>7</sup>School of Public Health, Fudan University, Shanghai, China

 $ORCID\ IDs:\ 0000-0002-7430-589X\ (K.H.C.);\ 0000-0002-9518-4716\ (O.P.K.);\ 0000-0002-9170-8447\ (D.A.B.);\ 0000-0003-1228-3362\ (K.B.H.L.);\ 0000-0001-6423-105X\ (Z.C.).$ 

### **Abstract**

**Rationale:** Little evidence from large-scale cohort studies exists about the relationship of solid fuel use with hospitalization and mortality from major respiratory diseases.

**Objectives:** To examine the associations of solid fuel use and risks of acute and chronic respiratory diseases.

**Methods:** A cohort study of 277,838 Chinese never-smokers with no prior major chronic diseases at baseline. During 9 years of follow-up, 19,823 first hospitalization episodes or deaths from major respiratory diseases, including 10,553 chronic lower respiratory disease (CLRD), 4,398 chronic obstructive pulmonary disease (COPD), and 7,324 acute lower respiratory infection (ALRI), were recorded. Cox regression yielded adjusted hazard ratios (HRs) for disease risks associated with self-reported primary cooking fuel use.

**Measurements and Main Results:** Overall, 91% of participants reported regular cooking, with 52% using solid fuels. Compared with clean fuel users, solid fuel users had an adjusted HR of

1.36 (95% confidence interval, 1.32–1.40) for major respiratory diseases, whereas those who switched from solid to clean fuels had a weaker HR (1.14, 1.10–1.17). The HRs were higher in wood (1.37, 1.33–1.41) than coal users (1.22, 1.15–1.29) and in those with prolonged use ( $\geq$ 40 yr, 1.54, 1.48–1.60; <20 yr, 1.32, 1.26–1.39), but lower among those who used ventilated than nonventilated cookstoves (1.22, 1.19–1.25 vs. 1.29, 1.24–1.35). For CLRD, COPD, and ALRI, the HRs associated with solid fuel use were 1.47 (1.41–1.52), 1.10 (1.03–1.18), and 1.16 (1.09–1.23), respectively.

**Conclusions:** Among Chinese adults, solid fuel use for cooking was associated with higher risks of major respiratory disease admissions and death, and switching to clean fuels or use of ventilated cookstoves had lower risk than not switching.

**Keywords:** solid fuels; chronic obstructive pulmonary disease; acute lower respiratory infection; household air pollution

(Received in original form March 7, 2018; accepted in final form September 21, 2018)

a This article is open access and distributed under the terms of the Creative Commons Attribution 4.0 International License (https://creativecommons.org/licenses/by/4.0/).

\*Senior author.

A list of members of the China Kadoorie Biobank Collaborative Group may be found before the beginning of the REFERENCES.

Supported by the UK Medical Research Council: Global Challenges Research Fund (Foundation Award MR/P025080/1). K.H.C. is a recipient of the D.Phil. Scholarship from the Nuffield Department of Population Health and St. Anne's College, University of Oxford. The CKB baseline survey and the first resurvey were supported by the Kadoorie Charitable Foundation in Hong Kong. Long-term follow-up has been supported by the UK Wellcome Trust (202922/Z/16/Z, 104085/Z/14/Z, and 088158/Z/09/Z) and grants from the National Natural Science Foundation of China (81390540, 81390541, and 81390544) and from the National Key Research and Development Program of China (2016YFC0900500, 2016YFC0900501, 2016YFC0900504, and 2016YFC1303904). The British Heart Foundation, UK Medical Research Council, and Cancer Research provide core funding to the Clinical Trial Service Unit and Epidemiological Studies Unit at Oxford University for the project.

Author Contributions: Z.C., R.P., L.Y., and Y.C. contributed to the overall design and oversaw the conduct and long-term follow-up of the China Kadoorie Biobank study. K.H.C., O.P.K., D.A.B., K.B.H.L., and Z.C. conceived the present study. K.H.C. reviewed the literature, analyzed the data, and wrote the first draft of the report, supervised by O.P.K., D.A.B., K.B.H.L., and Z.C. All authors contributed to the interpretation and development of the report and approved the final version.

Am J Respir Crit Care Med Vol 199, Iss 3, pp 352–361, Feb 1, 2019
Copyright © 2019 by the American Thoracic Society
Originally Published in Press as DOI: 10.1164/rccm.201803-0432OC on September 21, 2018
Internet address: www.atsjournals.org

# At a Glance Commentary

Scientific Knowledge on the **Subject:** Previous studies have suggested an association between household air pollution from solid fuel use and excess chronic obstructive pulmonary disease (COPD) risk, but the magnitude of the association varied greatly across different studies, and the evidence on respiratory diseases other than COPD in adults has been limited. Whether switching from solid to clean fuels or use of ventilation in adults may have any impact on respiratory hospitalization risk has not been examined in large-scale populationbased cohort studies.

#### What This Study Adds to the

Field: In this cohort study of 280,000 never-smoking Chinese adults, longterm solid fuel use for cooking was associated with significant excess risks of hospitalization and death from both acute and chronic respiratory diseases, including chronic lower respiratory disease and acute lower respiratory tract infection. The excess risk was greater among persistent wood than coal users, but smaller among those who switched from solid to clean fuels or used ventilated cookstoves. An association between solid fuel use and COPD admissions and death was found, but it was far weaker than estimates from meta-analysis of crosssectional studies for airflow obstruction. This study also provides suggestive evidence that improved ventilation or switching to clean fuels may alleviate the excess respiratory risks associated with solid fuel use.

Household air pollution (HAP), arising mainly from domestic burning of solid fuels (e.g., coal and biomass) for cooking, is a leading cause of premature death and disease burden worldwide (1). Currently, >2.7 billion individuals, mainly those from rural areas in low- and middle-income

countries (LMICs), are regularly exposed to high levels of HAP (2).

The biological plausibility (due to its resemblance to smoking) that solid fuel use is associated with higher risk of chronic obstructive pulmonary disease (COPD) in adults does not have a strong evidence base, as conclusions drawn from previous metaanalyses of studies with relatively small sample sizes were limited by high levels of heterogeneity and publication bias (3-6). In contrast, three out of the four more recent, larger studies have found no evidence of a significant association with airflow obstruction (7-10). There has also been little reliable evidence on the relationship between HAP and hospitalization or death from COPD, which is relevant to the understanding of the public health burden in LMICs such as China, where COPD is often diagnosed based on symptoms (chronic bronchitis) or radiological evidence (emphysema) rather than airflow obstruction, as spirometry is not routinely performed (8, 11). Few studies have investigated the effects of HAP on respiratory diseases other than COPD such as acute lower respiratory infection (ALRI) in adults (12, 13). We report findings on the use of solid fuels for cooking and its association with hospitalization and death from acute and chronic respiratory diseases in ~280,000 never-smoking Chinese adults from the China Kadoorie Biobank (CKB) study.

#### Methods

#### Study Design

Detailed methods of the CKB study have been described previously (14–16). Between 2004 and 2008, 512,000 adults aged 30–79 years were recruited from 10 areas across China (see Figure E1 in the online supplement) and undertook a computer-assisted interview and physical measurements (including spirometry) by trained health workers following standardized procedures (14, 15). The laptop-based questionnaire incorporated stringent logic and error checks to avoid coding errors, and the quality of data collection was closely monitored, with regular feedback and further training provided to

health workers (14, 15). Spirometry was performed according to the American Thoracic Society guidelines as described previously (10), but no bronchodilator was administered. Approval was obtained from the Ethical Review Committee of the Chinese Center for Disease Control and Prevention (Beijing, China) and the Oxford Tropical Research Ethics Committee, University of Oxford (Oxford, United Kingdom). Written informed consent was obtained from all participants.

#### **Assessment of Solid Fuel Use**

At baseline, each participant was asked to recall, for up to their three most recent residences, how many years they had lived there, cooking frequency (no cooking facility/never/rarely, monthly, weekly, or daily), and ownership of ventilated cookstoves (17). Participants who cooked at least monthly, in each of their respective residences, were asked about the primary fuel type used (electricity, gas, coal, wood, charcoal, or other unspecified). If two or more fuel types were used at a residence, the one used most frequently and for the longest duration was recorded. Clean fuels included electricity or gas, whereas solid fuels comprised coal or wood (including charcoal because of their compositional and emission similarities) (12). Participants cooking weekly or daily were considered as cooking regularly (90% of whom cooked daily at baseline), and their HAP exposure at each residence was classified according to the primary fuel type. Long-term exposure was assessed by grouping participants who used the same primary fuel type throughout their three residences and those who had switched from solid to clean fuels before baseline separately. Long-term solid fuel users were further categorized into three groups (always coal, always wood, and a mixture of coal and wood), along with the estimated duration of continuous exposure to solid fuels for cooking during the recall period (<20, 20–39, and ≥40 yr). To explore the potential impact of ventilated cookstove use, a three-category composite exposure was derived (clean fuels, solid fuels with ventilated cookstoves, and solid fuels

Correspondence and requests for reprints should be addressed to Kin Bong Hubert Lam, Ph.D., Big Data Institute Building, Old Road Campus, Headington, Oxford OX3 7LF, UK. E-mail: hubert.lam@ndph.ox.ac.uk, or Om P. Kurmi, Population Health Research Institute, 237 Barton Street East, Hamilton, ON L8L 2X2, Canada. E-mail: om.kurmi@phri.ca.

This article has an online supplement, which is accessible from this issue's table of contents at www.atsjournals.org.

without ventilated cookstoves). Further details on exposure assessment are available online (Supplementary Methods section E1).

#### Follow-up for Mortality and Morbidity

All participants were followed up through electronic linkage, using unique personal identification numbers, to established death and morbidity registries and to a nationwide health insurance system (∼99% coverage in the study areas), which provided coded fatal and nonfatal events (International Classification of Diseases, 10th revision [ICD-10]) (15). The endpoints investigated in this study include the first hospitalization event (during the follow-up period) or death from major respiratory diseases (including chronic lower respiratory disease [CLRD; ICD-10 J40-J47, where J41-J44 were considered as COPD], acute lower respiratory infection [ALRI; J12-J18 and J20-J22], acute upper respiratory infection [AURI; J00-J06], and other upper respiratory disease [J30-J39]) and death from any respiratory diseases (excluding those due to external agents: J00-J47, J80-J94, J96-J99). Participants without the above events were censored upon death, loss to follow-up, or January 1, 2016. To

verify the validity of COPD diagnoses, a random sample of  $\sim$ 1,000 COPD cases ( $\sim$ 10%) between 2004 and 2013 was adjudicated by respiratory physicians independently (18). Only 14% of the COPD cases had pre–bronchodilator spirometry performed. However, most (85%) COPD diagnoses were considered to be adequately supported by different sources of evidence based on clinical symptoms, risk exposure, radiological examinations, or spirometry in accordance with the existing clinical guidelines (18).

#### Statistical Analysis

Our analyses were restricted to neversmokers (n = 317,614), defined as those who had either never smoked or had smoked <100 cigarettes or equivalent during their lifetime. We excluded participants with unreliable recall information on residence duration (n =1,573) and those with self-reported doctordiagnosed major chronic diseases (chronic bronchitis, emphysema, tuberculosis, asthma, any cancer, stroke, transient ischemic attack, or coronary heart disease) prior to the baseline survey (n = 26,095). Participants who used other unspecified fuels at any residence (n = 2,527), those who switched from clean to solid fuels (n = 655), or those who had cooked previously but stopped at baseline (n = 8,926) were also excluded, leaving 277,838 participants in the final study population.

Direct standardization yielded age-, sex-, and study area-adjusted percentages or means of baseline characteristics for long-term cooking fuel exposure categories. We used Cox regression to estimate hazard ratios (HRs) and 95% confidence intervals (CIs) for first hospitalization or death from respiratory disease in association with longterm solid fuel use for cooking (referred to as risk of respiratory disease in the subsequent text), stratifying for age-at-risk (5-yr intervals), sex, and study area (10 areas), and adjusted for education (no formal school, primary school, middle school, or high school/college/university), household income (<10,000, 10,000-19,999, 20,000-34,999, or  $\geq 35,000$  yuan), occupation (agricultural worker, factory worker, non-manual worker, or others), alcohol consumption (never/rarely, occasional, ex-drinker or reduced intake, or weekly regular), body mass index (BMI; continuous), environmental tobacco smoke

Table 1. Baseline Characteristics of Never-Smoking Participants by Long-Term Primary Cooking Fuel Exposure

Characteristic	Always Clean	Solid to Clean	Always Solid	Never Cooked Regularly	All Participants
n	53,130	66,115	131,270	27,323	277,838
Age, yr, mean (SD)	45.3 (9.5)	50.9 (9.8)	53.0 (10.2)	45.6 (11.2)	50.3 (10.3)
Female sex, %	86.8 ` ´	97.0 ` ´	95.5 `´´	40.7 ` ′	90.9 ` ´
Urban residence, %	88.0	79.2	8.5	49.8	44.3
No formal education, %	14.5	18.8	28.7	20.0	23.6
Household income <10,000 yuan/yr, %	18.3	20.4	37.8	22.6	28.6
Occupation, %					
Agricultural worker	19.7	26.6	48.4	31.0	41.3
Factory worker	13.1	12.1	11.1	15.9	12.0
Non-manual worker	17.9	13.9	6.6	16.2	9.9
Others*	49.3	47.4	34.0	36.8	36.9
Current drinker in males, %	21.3	21.5	18.5	19.6	19.1
Current drinker in females, %	2.0	1.7	1.5	2.0	1.6
Environmental tobacco smoke, %					
<1 d/wk	44.9	39.6	39.4	41.9	40.5
1–5 d/wk	17.8	19.1	18.8	17.3	19.0
Daily or almost every day	37.3	41.4	41.8	40.8	40.4
Cookstove ventilation, %					
All stoves	61.1	55.8	22.8	47.9	44.7
Some stoves	19.7	24.4	46.5	28.3	31.9
None	19.2	19.9	30.7	23.8	23.5
Body mass index, kg/m <sup>2</sup> , mean (SD)	23.8 (3.3)	24.2 (3.4)	23.6 (3.4)	23.7 (3.2)	23.8 (3.4)
Systolic blood pressure, mm Hg, mean (SD)	127.9 (19.9)	128.7 (21.4)	130.2 (22.2)	128.4 (20.3)	129.7 (21.6)
Self-reported poor health, %	8.3	8.2	10.4	9.7	9.1

Means and percentages were adjusted for age, sex, and study area when appropriate. Participants who switched from clean to solid fuels, used unspecified fuels, or cooked regularly but stopped were excluded from analysis (n = 12,108).

<sup>&</sup>quot;Others" in occupation include housewife/husband, retired, self-employed, unemployed, or other unspecified.

(ETS) exposure (<1 d/wk, 1-5 d/wk, or daily or almost every day), cookstove ventilation (all stoves, some stoves, or none), primary heating fuel exposure (always clean fuels, solid to clean fuel, always solid fuels, or others), and length of recall period (continuous), where appropriate. Fuller details of the selection process used for confounders for adjustment are provided online (Supplementary Methods section E2). The proportional hazard assumption was confirmed to be upheld by using standard methods (19). For exposure measures with more than two categories, a group-specific CI of the HR was calculated from the variance of the log hazard in each category (including the reference category) as described previously (16, 20), and more details are provided online (Supplementary Methods section E3). The cumulative probability of being hospitalized or dying from each specific cause during follow-up is presented using Kaplan-Meier plots.

We conducted subgroup analyses by baseline characteristics (birth year, age, sex, education, ETS, alcohol consumption, BMI, leg length, years of having a refrigerator at home [the latter two are proxies for the early life environment]). We performed further sensitivity analyses to reduce the potential impact of reverse causation and residual confounding by excluding 1) participants with <20 years of recall period ("frequent movers," n = 26,742), 2) participants with poor self-reported health at baseline (n = 26,551), 3) participants who cooked weekly at baseline (n = 25,466), and 4) individuals with spirometry-defined airflow obstruction (n = 15,879) or chronic respiratory symptoms (n = 4,842) at baseline, respectively. Details of the assessment and definitions of airflow obstruction and chronic respiratory symptoms are available online (Supplementary Methods section E4). All analyses were conducted using SAS software version 9.3.

## Results

Among the 277,838 never-smoking participants, the mean (SD) age was 50.3 (10.3) years and 91% were female. The mean

total duration of the three most recent residences was 39.7 (14.5) years, with 91% participants having had at least 20 years of residence covered. Among 91% who reported regular cooking during the recall period, 52% used solid fuel throughout. Compared with long-term clean fuel users, solid fuel users were older, less educated, had lower income, were more likely to live in rural areas and to report poor general health status, and were less likely to use ventilated cookstoves. There was no major difference in BMI or exposure to ETS between the two groups (Table 1).

During 2.6 million person-years of follow-up (mean, 9.1 [1.4] yr), 19,823 first hospitalization events and deaths from major respiratory diseases were recorded, including 10,553 CLRD, 4,398 COPD, 7,324 ALRI, and 3,011 AURI. Figure 1 presents the Kaplan-Meier probability of hospitalization or death from each cause-specific outcome across the three main exposure categories (always clean, solid to clean, or always solid). Compared with long-term clean fuel use, long-term solid fuel use for cooking was associated with

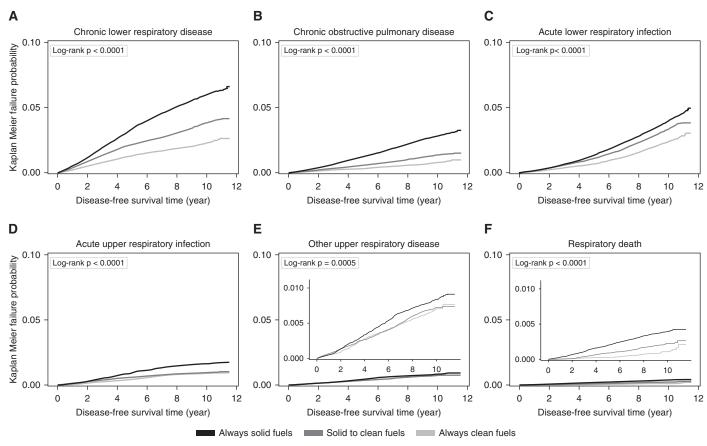


Figure 1. Kaplan-Meier probabilities of developing specific respiratory diseases during follow-up.

higher risks of several major respiratory diseases, with adjusted HRs of 1.36 (groupspecific 95% CI, 1.32-1.40) for all major respiratory diseases, 1.47 (1.41-1.52) for CLRD, 1.10 (1.03-1.18) for COPD, 1.16 (1.09-1.23) for ALRI, 1.59 (1.48-1.71) for AURI, 1.56 (1.40-1.73) for other upper respiratory disease, and 1.56 (1.28-1.89) for respiratory death. The HRs were significantly weaker in participants who switched from solid to clean fuels than those who used solid fuels persistently (for major respiratory disease, 1.14 [1.10–1.17] vs. 1.36 [1.32–1.40]) (Table 2). For major respiratory diseases, the corresponding HR was similar in men and women (1.46 [1.30-1.63] vs. 1.37 [1.32-1.41]) and across a range of baseline characteristics (Table E1).

Compared with participants who had always used clean fuels for cooking, the risk of major respiratory diseases increased with duration of persistent solid fuel use, with HRs of 1.32 (1.26–1.39), 1.41 (1.37–1.45), and 1.54 (1.48–1.60) in those who used solid fuels for <20, 20–39, and  $\geq$ 40 years, respectively ( $P_{\rm trend}$  < 0.0001). Similar relationships were observed for each specific respiratory disease ( $P_{\rm trend}$  < 0.003 for all comparisons) (Figure 2). Among long-term solid fuel users for cooking, those who used wood had higher HRs for major respiratory diseases than did those who

used coal (1.37 [1.33-1.41] vs. 1.22 [1.15-1.29]), and those who switched between wood and coal had an intermediate risk (1.25 [1.19-1.31]). Similar patterns of association were observed for CLRD, COPD, ALRI, and respiratory death but not for other respiratory disease outcomes (Figure 3). Excess risk of major respiratory diseases among the solid fuel users with ventilated cookstoves were significantly lower compared with those who used unventilated cookstoves (1.22 [1.19-1.25] vs. 1.29 [1.24-1.35]). Similar associations were observed for CLRD, AURI, other upper respiratory disease, and respiratory death (Figure 4).

The strength of observed associations between solid fuel use for cooking and most respiratory diseases did not change substantially after excluding frequent movers, participants with poor self-reported health, those who cooked weekly, or those who had signs of airflow obstruction or chronic respiratory symptoms at baseline (Table E2).

**Table 2.** Incidence Rates and Adjusted Hazard Ratios for Hospitalization or Death from Major Respiratory Diseases by Long-Term Cooking Fuel Exposure

	Number of Events	Rate (per 100,000 Person-Years)*	HR (95% CI) <sup>†</sup>				
Major respiratory diseases <sup>‡</sup>							
Always clean	2,576	797	1.00 (0.96-1.04)				
Solid to clean	4,575	891	1.14 (1.10–1.17)				
Always solid	12,672	1,088	1.36 (1.32–1.40)				
Chronic lower respiratory disease§	12,012	1,000	1.50 (1.52-1.40)				
Always clean	1,093	371	1.00 (0.94–1.07)				
Solid to clean	2,271	444	1.20 (1.15–1.26)				
Always solid	7,189	619	1.47 (1.41–1.52)				
Chronic obstructive pulmonary disease							
Always clean	357	192	1.00 (0.89-1.12)				
Solid to clean	778	167	0.96 (0.89–1.03)				
Always solid	3,263	222	1.10 (1.03–1.18)				
Acute lower respiratory infection <sup>¶</sup>	3,200		1.10 (1.00–1.10)				
Always clean	1,037	344	1.00 (0.93-1.07)				
Solid to clean	1,871	308	1.08 (1.02–1.13)				
Always solid	4,416	328	1.16 (1.09–1.23)				
Acute upper respiratory infection**	7,710	020	1.10 (1.00 1.20)				
Always clean	444	108	1.00 (0.90-1.11)				
Solid to clean	584	149	1.13 (1.04–1.23)				
Always solid	1,983	194	1.59 (1.48–1.71)				
Other upper respiratory disease <sup>††</sup>							
Always clean	327	75	1.00 (0.89-1.13)				
Solid to clean	424	70	1.10 (0.99–1.22)				
Always solid	984	113	1.56 (1.40–1.73)				
Respiratory death <sup>‡‡</sup>			(				
Always clean	51	17	1.00 (0.75-1.33)				
Solid to clean	126	14	0.96 (0.78–1.19)				
Always solid	457	38	1.56 (1.28–1.89)				

Definition of abbreviations: CI = confidence interval; HR = hazard ratio; ICD-10 = International Classification of Diseases, 10th revision.

#### **Discussion**

In this large study of 280,000 never-smoking Chinese adults who had no known prior history of major chronic diseases at baseline, long-term use of solid fuels for cooking was associated with significant elevated risks of hospitalization or death from both acute and chronic respiratory diseases, with consistent results in men and women and across a range of population subgroups. The excess risks appeared to be greater among those who used wood compared with coal. Switching from solid to clean fuels or use of ventilated cookstoves was associated with relatively smaller excess risks.

Most previous epidemiological studies on solid fuel use and respiratory diseases focused on COPD in adults, with most of them being cross-sectional or case-control studies examining airflow obstruction as the outcome (3-6, 9, 21, 22). Earlier pooled analyses of these studies, often with small sample sizes, reported large excess risks (summary odds ratios from 1.94 to 2.80) (3-6), but strong evidence of publication bias (P < 0.007) and high levels of heterogeneity ( $I^2 = 85\%$ ) has been found (5). Four larger and more recent population-based cross-sectional studies involving 13,000 to 67,000 participants, including two conducted in China, reported much weaker associations (from no association to  $\sim$ 40% excess risk) with airflow

<sup>\*</sup>Event rates were adjusted for age, sex, and study area structure of the China Kadoorie Biobank study population.

<sup>&</sup>lt;sup>†</sup>Hazard ratios were stratified for age at risk, sex, and study area and adjusted for education, household income, occupation, alcohol consumption, body mass index, environmental tobacco smoke, cookstove ventilation, heating fuel, and length of recall period.

<sup>&</sup>lt;sup>‡</sup>ICD-10 codes J00–J06, J12–J18, J30–J22, J30–J39, and J40–J47.

<sup>§</sup>ICD-10 codes J40–J47.

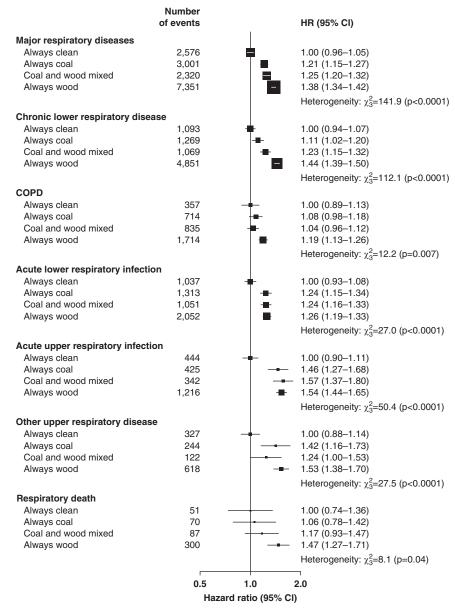
ICD-10 codes J41–J44.

<sup>¶</sup>ICD-10 codes J12-J18 and J20-J22.

<sup>\*\*</sup>ICD-10 codes J00-J06.

<sup>&</sup>lt;sup>††</sup>ICD-10 codes J30-J39.

<sup>\*\*</sup>ICD-10 codes J00-J47, J80-J94, and J96-J99.



**Figure 2.** Adjusted hazard ratios for major respiratory diseases by duration of continuous exposure to solid cooking fuel in never-smokers. Hazard ratios were stratified by age at risk (in 5-yr groups), sex, and study area and were adjusted for education, household income, occupation, alcohol consumption, body mass index, environmental tobacco smoke, cookstove ventilation, primary heating fuel exposure, and length of recall period. The black boxes represent hazard ratios, with the size inversely proportional to the variance of the logarithm of the hazard ratio, and the horizontal lines represent 95% confidence intervals. CI = confidence interval; COPD = chronic obstructive pulmonary disease; HR = hazard ratio.

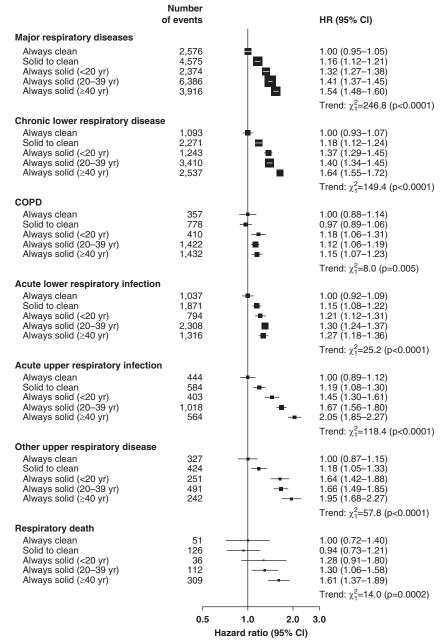
obstruction (7–9, 22). In contrast, the present study of 280,000 Chinese never-smokers found that long-term use of solid fuel for cooking was associated with  $\sim$ 10% excess risk of COPD hospitalization or death. The cohort design of this study enabled us to take account of the influence of reverse causation by excluding those with a prior history of major respiratory diseases, signs of airflow obstruction, or chronic respiratory

symptoms, and by examining prospectively recorded hospitalizations or deaths. Furthermore, our analyses were restricted to never-smokers, so the residual confounding from smoking, a leading cause of COPD, should be minimized.

Many previous studies on COPD, including a previous cross-sectional analysis of CKB (10), examined spirometry-defined airflow obstruction, the hallmark of COPD,

as the outcome. In the present study we focused on hospitalization and death, as there has been little information on the risk of respiratory hospitalizations and deaths associated with long-term HAP. Indeed, the low utility of spirometry for diagnosing COPD in China (7-10%) (8, 23) means many asymptomatic and mild airflow obstruction cases not requiring medical attention were less likely to have been identified, diagnosed, and captured in our records as COPD. Underdiagnosis of COPD is disproportionately higher in rural China (8), where solid fuel use is more prominent. The higher likelihood of undiagnosed cases in the exposed group means that the observed risks for COPD may well be diluted. In this regard, we observed a stronger association between long-term solid fuel use for cooking and CLRD (HR, 1.47 [95% CI, 1.41-1.52]), which included all COPD cases plus mostly unspecified bronchitis (ICD-10 J40; n =7,471). It is possible that many of these unspecified bronchitis cases (but not acute bronchitis as included within ALRI) could be mild, early stages COPD or acute exacerbations of preexisting, but previously undetected, COPD, given that spirometry is rarely used for diagnosis in China. Nevertheless, this may also suggest that solid fuel use is more strongly associated with chronic bronchitis (or mucus hypersecretion in general) than with emphysema or other COPD phenotypes, which has been suggested in previous studies (6, 9, 24).

For non-COPD respiratory diseases, previous evidence has been more limited. Two small cohort studies on respiratory death (with 155 cases) and ALRI (with 229 participants, no case numbers were given) reported inconclusive findings (25, 26). A recent systematic review (13) of eight relevant studies on ALRI, most of which involved <1,000 disease events, found no consistent evidence. Our study included much larger numbers of events than all previous studies combined ( $\sim$ 7,300 ALRI, 3,000 AURI). We found strong evidence that long-term solid fuel use is associated with significantly elevated risk of hospitalizations or deaths from ALRI and AURI in adults. This highlights the potential need of considering adult ALRI when assessing the disease burden related to HAP exposure. It is worth noting that ALRI and AURI are acute recurring conditions. The observed associations



**Figure 3.** Adjusted hazard ratios for major respiratory diseases by type of primary cooking fuel used in never-smokers. Conventions are as in Figure 2. For definition of abbreviations, see Figure 2.

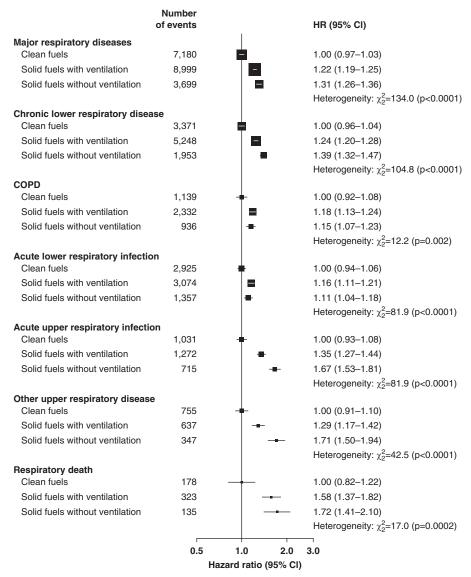
reflect an overall shorter time to the first documented infection during the follow-up in solid fuel users, which may indirectly imply a higher rate of recurrent infection among them. Future analysis focusing on recurrent events (including acute exacerbations of COPD) should be able to clarify this.

Most previous studies on COPD have examined biomass (mostly wood) only, whereas we analyzed both coal and wood (combined as "solid fuels" and separately),

the latter of which has been linked to higher levels of particulate pollution and possibly higher risk of COPD (6, 12). Consistently, the risks of CLRD, COPD, and ALRI in our study were higher among those that persistently used wood compared with those using coal. However, an earlier cross-sectional analysis of CKB on the prevalence of airflow obstruction found seemingly protective effects of wood burning (OR, 0.91 [95% CI, 0.86–0.98]) and a deleterious effect of coal use (1.10 [1.02–1.20]) at

baseline in women (10). The two studies differ importantly by the disease outcome examined (prevalence of spirometrydetected airflow obstruction [10] vs. rate of clinical episodes of COPD), as well as inclusion criteria, exposure classification, and analysis strategy. In the current study participants with any prior chronic diseases were excluded. We classified individuals who cooked weekly or daily as regular users of fuels (clean or solid), whereas the previous analysis included also less frequent (monthly) cooks (who were more likely to be men, factory workers, and clean fuel users compared with the more frequent cooks). Furthermore, the current study has additionally adjusted for other important confounders that were not taken into account in the previous study (e.g., ETS, occupation, BMI). For upper respiratory disease, the excess risks appeared to be broadly similar in the long-term wood and coal users for reasons that are not fully understood. It is possible that the etiology or mechanisms between chronic respiratory disease and respiratory infections in relation to air pollutants generated by burning of different fuel types may differ. Further investigations including direct measurement of HAP and characterization of smoke constituents are planned and should help to clarify our

It has been reported in both observational and intervention studies that HAP exposure and acute respiratory symptoms in adults may be reduced through adequately maintained cookstove ventilation (27). However, there has been no clear evidence on the long-term respiratory benefits of improved cookstove ventilation in adults (27). A retrospective cohort study involving 42,000 Chinese adults reported significantly lower risks of pneumonia mortality (225 cases) and self-reported physician diagnosis of COPD (1,487 cases) in lifelong coal users for cooking who adopted a ventilated cookstove compared with those who did not (28, 29). In contrast, another cohort study of 600 Chinese adults (74 cases) found no significant effect of improved ventilation on the risk of airflow obstruction (30). In our study, solid fuel users who used ventilated cookstoves had lower risks of CLRD and upper respiratory diseases, but not ALRI, COPD, or respiratory death, compared with those who used unventilated cookstoves.



**Figure 4.** Adjusted hazard ratios of major respiratory diseases associated with primary cooking fuel and use of ventilated cookstoves at baseline. Conventions are as in Figure 2 except that the hazard ratios were not adjusted for cookstove ventilation and length of recall period. For definition of abbreviations, see Figure 2.

This is in agreement with existing evidence that improved ventilation generally may have more prominent benefits on mild, acute conditions but not on more severe diseases such as COPD or ALRI, possibly because the HAP levels after improvement remain substantially above the recommended threshold (27, 31). The discrepancy in the results on CLRD and COPD, as discussed above, may be related to the unspecified bronchitis (ICD-10: J40) that could be acute exacerbation of early stages of COPD. Future large-scale randomized controlled trials with long follow-up and appropriately designed interventions are needed to assess the effect of using ventilated cookstoves on major

respiratory conditions such as ALRI or COPD in adults.

Compared with the long-term persistent solid fuel users, participants who had switched their primary cooking fuel from solid to clean fuels prior to the baseline survey had smaller excess risks of all respiratory diseases studied. Although limited, there is consistent trial evidence that switching from solid to clean fuels is associated with markedly greater HAP reduction than adopting improved ventilation (32). Our findings offer supportive evidence that clean fuel adoption may be beneficial for the prevention of acute and chronic respiratory conditions.

Although this might seem intuitive, it highlights that the elevated risks associated with historical solid fuel use may still be attenuated by switching to clean fuels later in life, a phenomenon similar to that of smoking cessation (16). This should encourage greater efforts to facilitate universal access to clean energy especially in LMICs, as promoted in the United Nations Sustainable Development Goal 7 (33).

The key strengths of this study lie in the large number of never-smokers, comprehensive investigation of prospectively documented hospitalization and death of a range of respiratory diseases, and the high consistency of exposure-outcome relationships across these diseases and across different population subgroups. Moreover, two common limitations of previous research on this topic, namely reverse causality and residual confounding from smoking, were carefully dealt with in this study. However, our study has several limitations that need to be taken into consideration. First, our outcome was based on linkages to hospitalization records and death certificates. Misclassification due to misdiagnosis is possible, especially for COPD owing to the low utility of spirometry in China. Although we have excluded participants with preexisting chronic diseases, admissions for COPD were unlikely to represent new onset "incident" cases, as COPD has a prolonged development period with risk factors that could trace back to preconception, meaning that it is difficult to establish temporality accurately. Nevertheless, the aim of this study was to investigate whether HAP may be associated with respiratory admissions and deaths, rather than the development of incident cases. We have also excluded those with signs of airflow obstruction at baseline or poor self-reported health in the sensitivity analyses, and the results persisted. Second, HAP exposure was estimated by self-reports of the main type of fuel used as in many other previous studies. It is possible that historical or concurrent exposure to solid fuel emission from secondary or neighborhood fuels could have elevated the background risks of clean fuel users, but we lack data on these, or from direct exposure measurement to more accurately assess exposure-response relationships. Third, instead of prospectively monitoring lifetime exposure, we were only

able to estimate long-term exposure based on recall information on the three most recent residences of our participants. This might have resulted in misclassification, especially among clean fuel users who might have used solid fuels in their early life. However, the recall period covered was on average 40 years (≥70% of the adulthood in 80% of participants), and the exclusion of participants with <20 years of recall information provided gave similar findings with all participants included. Fourth, residual confounding from early-life exposure and ETS is possible owing to the lack of direct early-life exposure data and the relatively crude adjustment on ETS (based on self-reported frequency of exposure). Nonetheless, the associations observed were consistent across subgroups defined by proxies of early-life exposures (leg length, education level, years of having a refrigerator at home), and additional adjustment for duration of exposure to ETS did not alter the relationship of interest (data not shown). Finally, our study sample has an imbalanced sex ratio (9:1), and one may argue that the findings may not be generalizable to men. However, in the sex-specific analyses (with >26,000 men), we found no evidence of heterogeneity.

In conclusion, in Chinese adults, solid fuel use for cooking was associated with higher risks of admissions and death for both acute and chronic respiratory diseases, with the excess risk seemingly greater for wood than coal users, especially for CLRD, and in those with more prolonged use. A much weaker association with COPD was observed as compared with the earlier meta-analysis estimates used in global disease burden estimation. Moreover, use of ventilated cookstoves and switching to

clean fuels were associated with smaller excess risks of some respiratory diseases associated with solid fuel use, reinforcing the need for strengthening the existing global initiatives to improve access to clean energy and to distribute improved cookstoves in communities where a complete switch to cleaner fuels is not yet feasible.

**Author disclosures** are available with the text of this article at www.atsjournals.org.

Acknowledgment: The authors thank, as our chief acknowledgment, the participants, the project staff, and the China National Center for Disease Control and Prevention (CDC) and its regional offices for assisting with the fieldwork. We thank Judith Mackay in Hong Kong; Yu Wang, Gonghuan Yang, Zhengfu Qiang, Lin Feng, Maigeng Zhou, Wenhua Zhao, and Yan Zhang in China CDC; Lingzhi Kong, Xiucheng Yu, and Kun Li in the Chinese Ministry of Health; and Sarah Clark, Martin Radley, Mike Hill, Hongchao Pan in the Clinical Trial Service Unit and Epidemiological Studies Unit, Oxford, for assisting with the design, planning, organization, and conduct of the study. All figures of this manuscript were created using the Jasper package developed by Matthew Arnold in the CTSU.

Members of the China Kadoorie Biobank Collaborative Group: International Steering Committee: Junshi Chen, Zhengming Chen (principal investigator), Robert Clarke, Rory Collins, Yu Guo, Liming Li (principal investigator), Jun Lv, Richard Peto, and Robin Walters. International Coordinating Centre, Oxford: Daniel Avery, Derrick Bennett, Ruth Boxall, Yumei Chang, Yiping Chen, Zhengming Chen, Robert Clarke, Huaidong Du, Simon Gilbert, Alex Hacker, Michael Holmes, Christiana Kartsonaki, Rene Kerosi, Garry Lancaster, Kuang Lin, John McDonnell, Íona Millwood, Qunhua Nie, Jayakrishnan Radhakrishnan. Paul Ryder, Sam Sansome, Dan Schmidt, Rajani Sohoni, Becky Stevens, lain

Turnbull, Robin Walters, Jenny Wang, Lin Wang, Neil Wright, Ling Yang, and Xiaoming Yang. National Coordinating Center, Beijing: Zheng Bian, Yu Guo, Xiao Han, Can Hou, Jun Lv, Pei Pei, Chao Liu, Biao Jing, Yunlong Tan, and Canqing Yu. Ten Regional Coordinating Centers: Qingdao China National Center for Disease Control and Prevention (CDC)—Zengchang Pang, Ruqin Gao, Shanpeng Li, Shaojie Wang, Yongmei Liu, Ranran Du, Yajing Zang, Liang Cheng, Xiaocao Tian, Hua Zhang, Yaoming Zhai, Feng Ning, Xiaohui Sun, and Feifei Li. Licang CDC-Silu Lv, Junzheng Wang, and Wei Hou. Heilongjiang Provincial CDC-Mingyuan Zeng, Ge Jiang, Xue Zhou. Nangang CDC: Liqiu Yang, Hui He, Bo Yu, Yanjie Li, Qinai Xu, Quan Kang, and Ziyan Guo. Hainan Provincial CDC-Dan Wang, Ximin Hu, Hongmei Wang, Jinyan Chen, Yan Fu, Zhenwang Fu, and Xiaohuan Wang. Meilan CDC-Min Weng, Zhendong Guo, Shukuan Wu, Yilei Li, Huimei Li, and Zhifang Fu. Jiangsu Provincial CDC-Ming Wu, Yonglin Zhou, Jinyi Zhou, Ran Tao, Jie Yang, and Jian Su. Suzhou CDC—Fang Liu, Jun Zhang, Yihe Hu, Yan Lu, Liangcai Ma, Aiyu Tang, Shuo Zhang, Jianrong Jin, and Jingchao Liu. Guangxi Provincial CDC—Zhenzhu Tang, Naying Chen, and Ying Huang. Liuzhou CDC-Minggiang Li, Jinhuai Meng, Rong Pan, Qilian Jiang, Jian Lan, Yun Liu, Liuping Wei, Liyuan Zhou, Ningyu Chen, Ping Wang, Fanwen Meng, Yulu Qin, Sisi Wang. Sichuan Provincial CDC—Xianping Wu, Ningmei Zhang, Xiaofang Chen, and Weiwei Zhou. Pengzhou CDC-Guojin Luo, Jianguo Li, Xiaofang Chen, Xunfu Zhong, Jiaqiu Liu, and Qiang Sun. Gansu Provincial CDC—Pengfei Ge, Xiaolan Ren, and Caixia Dong. Maiji CDC-Hui Zhang, Enke Mao, Xiaoping Wang, Tao Wang, and Xi Zhang. Henan Provincial CDC-Ding Zhang, Gang Zhou, Shixian Feng, Liang Chang, and Lei Fan. Huixian CDC—Yulian Gao, Tianyou He, Huarong Sun, Chen Hu, Xukui Zhang, Huifang Wu, and Pan He. Zhejiang Provincial CDC-Min Yu, Ruying Hu, and Hao Wang. Tongxiang CDC—Yijian Qian, Chunmei Wang, Kaixu Xie, Lingli Chen, Yidan Zhang, Dongxia Pan, and Qijun Gu. Hunan Provincial CDC-Yuelong Huang, Biyun Chen, Li Yin, Huilin Liu, Zhongxi Fu, Qiaohua Xu. Liuyang CDC-Xin Xu, Hao Zhang, Huajun Long, Xianzhi Li, Libo Zhang, and Zhe Qiu.

#### References

- Landrigan PJ, Fuller R, Acosta NJR, Adeyi O, Arnold R, Basu NN, et al. The Lancet Commission on pollution and health. Lancet 2018;391: 462–512.
- 2. International Energy Agency. World energy outlook 2016. Paris: International Energy Agency; 2016.
- 3. Hu G, Zhou Y, Tian J, Yao W, Li J, Li B, et al. Risk of COPD from exposure to biomass smoke: a metaanalysis. Chest 2010;138:20–31.
- Po JY, FitzGerald JM, Carlsten C. Respiratory disease associated with solid biomass fuel exposure in rural women and children: systematic review and meta-analysis. *Thorax* 2011;66:232–239.
- Smith KR, Bruce N, Balakrishnan K, Adair-Rohani H, Balmes J, Chafe Z, et al.; HAP CRA Risk Expert Group. Millions dead: how do we know and what does it mean? Methods used in the comparative risk assessment of household air pollution. Annu Rev Public Health 2014; 35:185–206.

- Kurmi OP, Semple S, Simkhada P, Smith WC, Ayres JG. COPD and chronic bronchitis risk of indoor air pollution from solid fuel: a systematic review and meta-analysis. *Thorax* 2010;65:221–228.
- Fang L, Gao P, Bao H, Tang X, Wang B, Feng Y, et al. Chronic obstructive pulmonary disease in China: a nationwide prevalence study. Lancet Respir Med 2018;6:421–430.
- Wang C, Xu J, Yang L, Xu Y, Zhang X, Bai C, et al.; China Pulmonary Health Study Group. Prevalence and risk factors of chronic obstructive pulmonary disease in China (the China Pulmonary Health [CPH] study): a national cross-sectional study. Lancet 2018;391:1706–1717.
- Amaral AFS, Patel J, Kato BS, Obaseki DO, Lawin H, Tan WC, et al.; BOLD Collaborative Research Group. Airflow obstruction and use of solid fuels for cooking or heating: BOLD results. Am J Respir Crit Care Med 2017;197:595–610.
- Smith M, Li L, Augustyn M, Kurmi O, Chen J, Collins R, et al.; China Kadoorie Biobank Collaborative Group. Prevalence and correlates of airflow obstruction in approximately ~317,000 never-smokers in China. Eur Respir J 2014;44:66–77.

# **ORIGINAL ARTICLE**

- 11. Kurmi OP, Davis KJ, Lam KB, Guo Y, Vaucher J, Bennett D, et al. Patterns and management of chronic obstructive pulmonary disease in urban and rural China: a community-based survey of 25 000 adults across 10 regions. BMJ Open Respir Res 2018;5:e000267.
- 12. Gordon SB, Bruce NG, Grigg J, Hibberd PL, Kurmi OP, Lam K-BH, et al. Respiratory risks from household air pollution in low and middle income countries. *Lancet Respir Med* 2014;2:823–860.
- Jary H, Simpson H, Havens D, Manda G, Pope D, Bruce N, et al. Household air pollution and acute lower respiratory infections in adults: a systematic review. PLoS One 2016;11:e0167656.
- Chen Z, Lee L, Chen J, Collins R, Wu F, Guo Y, et al. Cohort profile: the Kadoorie Study of Chronic Disease in China (KSCDC). Int J Epidemiol 2005;34:1243–1249.
- Chen Z, Chen J, Collins R, Guo Y, Peto R, Wu F, et al.; China Kadoorie Biobank (CKB) Collaborative Group. China Kadoorie Biobank of 0.5 million people: survey methods, baseline characteristics and long-term follow-up. Int J Epidemiol 2011;40:1652–1666.
- Chen Z, Peto R, Zhou M, Iona A, Smith M, Yang L, et al.; China Kadoorie Biobank (CKB) Collaborative Group. Contrasting male and female trends in tobacco-attributed mortality in China: evidence from successive nationwide prospective cohort studies. *Lancet* 2015;386: 1447–1456.
- 17. Chan KH, Lam KBH, Kurmi OP, Guo Y, Bennett D, Bian Z, et al.; China Kadoorie Biobank Collaborative Group. Trans-generational changes and rural-urban inequality in household fuel use and cookstove ventilation in China: a multi-region study of 0.5 million adults. Int J Hyg Environ Health 2017;220:1370–1381.
- Kurmi OP, Vaucher J, Xiao D, Holmes MV, Guo Y, Davis KJ, et al. Validity of COPD diagnoses reported through nationwide health insurance systems in the People's Republic of China. Int J Chron Obstruct Pulmon Dis 2016;11:419–430.
- Schoenfeld D. Partial residuals for the proportional hazards regression model. *Biometrika* 1982;69:239–241.
- Plummer M. Improved estimates of floating absolute risk. Stat Med 2004;23:93–104.
- 21. Sana A, Somda SMA, Meda N, Bouland C. Chronic obstructive pulmonary disease associated with biomass fuel use in women: a systematic review and meta-analysis. BMJ Open Respir Res 2018;5: e000246.
- 22. Siddharthan T, Grigsby MR, Goodman D, Chowdhury M, Rubinstein A, Irazola V, et al. Association between household air pollution exposure and chronic obstructive pulmonary disease outcomes in 13

- low- and middle-income country settings. Am J Respir Crit Care Med 2018;197:611–620.
- Zhong N, Wang C, Yao W, Chen P, Kang J, Huang S, et al. Prevalence of chronic obstructive pulmonary disease in China: a large, population-based survey. Am J Respir Crit Care Med 2007;176: 753–760.
- Sood A, Assad NA, Barnes PJ, Churg A, Gordon SB, Harrod KS, et al. ERS/ATS workshop report on respiratory health effects of household air pollution. Eur Respir J 2018;51:1700698.
- Mitter SS, Vedanthan R, Islami F, Pourshams A, Khademi H, Kamangar F, et al. Household fuel use and cardiovascular disease mortality: Golestan Cohort Study. Circulation 2016;133:2360–2369.
- Ezzati M, Kammen D. Indoor air pollution from biomass combustion and acute respiratory infections in Kenya: an exposure-response study. *Lancet* 2001;358:619–624.
- 27. Thakur M, Nuyts PAW, Boudewijns EA, Flores Kim J, Faber T, Babu GR, et al. Impact of improved cookstoves on women's and child health in low and middle income countries: a systematic review and meta-analysis. *Thorax* 2018;0:1–15.
- Shen M, Chapman RS, Vermeulen R, Tian L, Zheng T, Chen BE, et al. Coal use, stove improvement, and adult pneumonia mortality in Xuanwei, China: a retrospective cohort study. Environ Health Perspect 2009;117:261–266.
- Chapman RS, He X, Blair AE, Lan Q. Improvement in household stoves and risk of chronic obstructive pulmonary disease in Xuanwei, China: retrospective cohort study. BMJ 2005;331:1050.
- Zhou Y, Zou Y, Li X, Chen S, Zhao Z, He F, et al. Lung function and incidence of chronic obstructive pulmonary disease after improved cooking fuels and kitchen ventilation: a 9-year prospective cohort study. PLoS Med 2014;11:e1001621.
- World Health Organization. WHO guidelines for indoor air quality: household fuel combustion. Geneva, Switzerland: World Health Organization: 2014.
- 32. Quansah R, Semple S, Ochieng CA, Juvekar S, Armah FA, Luginaah I, et al. Effectiveness of interventions to reduce household air pollution and/or improve health in homes using solid fuel in low-and-middle income countries: A systematic review and meta-analysis. Environ Int 2017;103:73–90.
- World Health Organization. Burning opportunity: clean household energy for health, sustainable development, and wellbeing of women and children. Geneva, Switzerland: World Health Organization; 2016.